ACS Spring 2025 Mobile App -Android

Stay Connected to ACS Spring 2025!

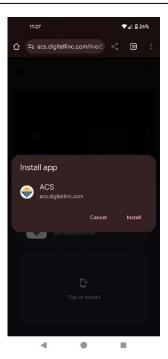
No app store hassle required! Simple follow the QR code on your mobile device or the steps from this flyer. You'll get a prompt to add it to your home screen for quick access. Don't forget step 3 and 5 to receive notifications and to connect to the other attendees.

Step 1: Go to acs.digitellinc.com or use the QR Code. Click the "Install" button that pops up.

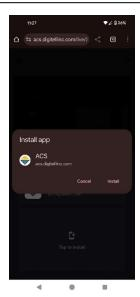




Step 2: Follow the directions at the bottom of the screen.



Step 2 continued: Follow these steps if you do not receive the prompts for installing.

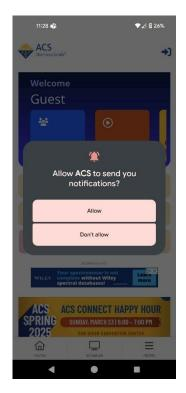


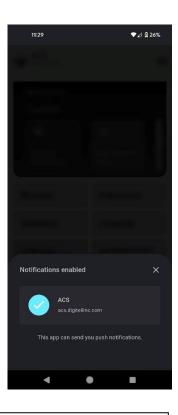


ACS Spring 2025 Mobile App -Android

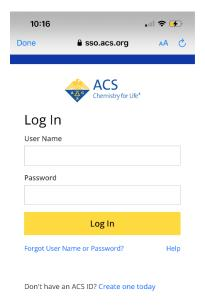
Step 3: Remember to turn on your notifications for the app to stay current on information for the meeting.







Step 4: Log-In with your ACS ID, the same one you used to register for the meeting.



Step 5: Select Attendees on the home screen and then edit profile and privacy setting to allow yourself to be searchable by other attendees.

